

Advanced Database Systems

Spring 2025

Lecture #02:

SQL

R&G: Chapter 5

SQL HISTORY

Developed @ IBM Research in the 1970s

System R project

Originally "SEQUEL": <u>Structured English Query Language</u>

Commercialised/popularised in the 1980s

Adopted by Oracle in the late 1970s

IBM released DB2 in 1983

ANSI standard in 1986. ISO in 1987

<u>Structured Query Language</u>

Current standard is **SQL:2023**

SQL'S PERSISTENCE

50 years old!

Questioned repeatedly

90's: Object-Oriented DBMS (OQL, etc.)

2000's: XML (Xquery, Xpath, XSLT)

2010's: NoSQL & MapReduce

SQL keeps re-emerging as the standard

Even Hadoop, Spark etc. mostly used via SQL

May not be perfect, but it is useful

SQL PROS AND CONS

Declarative!

Say what you want, not how to get it

Implemented widely

With varying levels of efficiency, completeness Most DBMSs support at least **SQL-92**

Constrained

Not targeted at Turing-complete tasks

Feature-rich

Many years of added features

Extensible: callouts to other languages, data sources

OUTLINE

Relational Terminology

Single-table Queries

Aggregations + Group By

Joins

Nested Queries

RELATIONAL TERMINOLOGY

Database: Set of named relations

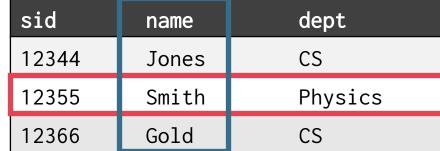
Relation (Table):

Schema: description ("metadata")

Student(sid: int, name: text, dept: text)

Instance: collection of data satisfying the schema

Tuple (record, row)



Attribute (field, column)



RELATIONAL TABLES

Schema is fixed

Unique attribute names, attribute types are atomic

Student(sid: int, name: text, dept: text)

Instances can change often

In SQL, an instance is a **multiset** (bag) of tuples

name	dept	age
Jones	CS	18
Smith	Physics	21
Jones	CS	18

SQL LANGUAGE

Three sublanguages

DDL	<u>D</u> ata <u>D</u> efinition <u>L</u> anguage	Define and modify schema
DML	<u>D</u> ata <u>M</u> anipulation <u>L</u> anguage	Write queries intuitively
DCL	<u>D</u> ata <u>C</u> ontrol <u>L</u> anguage	Control access to data

RDBMS responsible for efficient evaluation

Choose and run algorithms for declarative queries

Choice of algorithm must <u>not</u> affect query answer

EXAMPLE DATABASE

Student(sid, name, dept, age)

sid	name	dept	age
12344	Jones	CS	18
12355	Smith	Physics	23
12366	Gold	CS	21

Course(cid, name, year)

cid	name	year
INF-11199	Advanced Database Systems	2020
INF-10080	Introduction to Databases	2020
INF-11122	Foundations of Databases	2019
INF-11007	Data Mining and Exploration	2019

Enrolled(sid, cid, grade)

sid	cid	grade
12344	INF-10080	65
12355	INF-11199	72
12355	INF-11122	61
12366	INF-10080	80
12344	INF-11199	53

BASIC SINGLE-TABLE QUERIES

```
SELECT [DISTINCT] <column expression list>
  FROM <single table>
[WHERE predicate>]
```

```
SELECT *
FROM Student
WHERE age = 18
```

Get all 18-year-old students

Simplest version is straightforward

Produce all tuples in the table that match the predicate

Output the expressions in the **SELECT** list

Expression can be a column reference, or an arithmetic expression over column refs

DISTINCT removes duplicate rows before output

SELECT DISTINCT cid
FROM Enrolled
WHERE grade > 95

Get IDs of courses with grades > 95

ORDER BY

ORDER BY <column*> [ASC|DESC]

Sort the output tuples by the values in one or more of their columns

```
SELECT sid, grade FROM Enrolled
WHERE cid = 'INF-11199'
ORDER BY grade
```

sid	grade
12344	53
12399	72
12355	72
12311	76

Ascending order by default, but can be overridden

Can mix and match, lexicographically

SELECT sid, grade FROM Enrolled WHERE cid = 'INF-11199' ORDER BY grade DESC, sid ASC

sid	grade
12311	76
12355	72
12399	72
12344	53

LIMIT

LIMIT <count> [offset]

Limit the # of tuples returned in the output

```
SELECT sid, grade FROM Enrolled
WHERE cid = 'INF-11199'
ORDER BY grade LIMIT 3
```

sid	grade
12344	53
12399	72
12355	72

Typically used with **ORDER BY**

Otherwise the output is **non-deterministic**, depends on the algo for query processing

Can set an offset to skip first records

```
SELECT sid, grade FROM Enrolled
WHERE cid = 'INF-11199'
ORDER BY grade LIMIT 3 OFFSET 1
```

sid	grade
12399	72
12355	72
12311	76

AGGREGATES

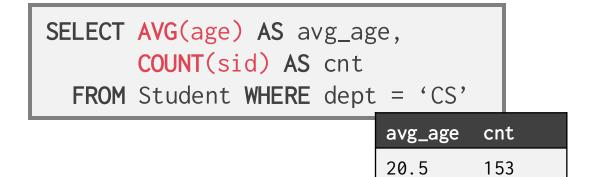
Functions that return a summary (aggregate) of some arithmetic expression from a bag of tuples

Get the average age of CS students

SELECT AVG(age) AS avg_age
FROM Student WHERE dept = 'CS'

avg_age
20.5

Get the average age and # of CS students



Aggregate functions can only be used in the **SELECT** list

Other aggregates: SUM, COUNT, MIN, MAX

GROUP BY

Get the average age per department

```
SELECT dept, AVG(age) AS avg_age
FROM Student
GROUP BY dept
```

dept	avg_age
CS	20.5
Physics	21.1
Maths	19.8

Partition table into groups with the same GROUP BY column values

Can group by a list of columns

Produce an aggregate result per group

Cardinality of output = # of distinct group values

Can put grouping columns in the **SELECT** output list

GROUP BY

Non-aggregated values in **SELECT** output clause must appear in **GROUP BY** clause

```
SELECT dept, name AVG(age)
FROM Student
GROUP BY dept
```

```
SELECT dept, name, AVG(age)
FROM Student
GROUP BY dept, name
```

FILTER GROUPS

Get the average age per department

```
SELECT dept, AVG(age) AS avg_age
FROM Student
GROUP BY dept
```

dept	avg_age
CS	20.5
Physics	21.1
Maths	19.8

Get departments with average student age above 21

dept	avg_age
Physics	21.1

HAVING

Get departments with average student age above 21

```
SELECT dept, AVG(age) AS avg_age
  FROM Student
  GROUP BY dept
HAVING AVG(age) > 21
```

HAVING filters results after grouping and aggregation

Hence can contain anything that could go in the SELECT list

I.e., GROUP BY columns or aggregates (e.g., COUNT(*) > 5)

HAVING can only be used in aggregate queries

It's an optional clause

SELECT

project away columns

CONCEPTUAL SQL EVALUATION

SELECT [DISTINCT] <column expression list>

LIMIT

limit # of output tuples

```
FROM <single table>
[ORDER BY <column list>] [LIMIT <count>]
     FROM
                        WHERE
                                          GROUP BY
                                                               HAVING
                                         form groups & aggs
   Identify relation
                       apply selection
                                                             eliminate groups
                       ORDER BY
```

DISTINCT

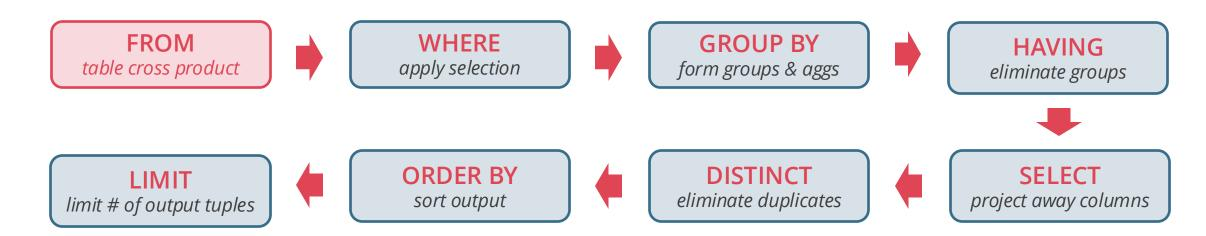
eliminate duplicates

Does not imply the query will actually be evaluated this way!

sort output

MULTIPLE-TABLE QUERIES

```
SELECT [DISTINCT] <column expression list>
   FROM <table1 [AS t1], ..., tableN [AS tn]>
[WHERE predicate>]
[GROUP BY <column list> [HAVING <predicate>]]
[ORDER BY <column list>] [LIMIT <count>]
```



This evaluation strategy is almost always inefficient!

JOIN QUERY

Get the names and grades of students in INF-11199

SELECT S.name, E.grade
FROM Student AS S, Enrolled AS E
WHERE S.sid = E.sid
AND E.cid = 'INF-11199'

Smith 72
Jones 53

Declarative computation

Let the DBMS figure out how to compute this query Possible options:

- 1) Cross product → filter on **sid** & **cid** → projection
- 2) Filter on $cid \rightarrow cross \ product \rightarrow filter \ on \ sid \rightarrow projection$
- 3) Something else?

Student(<u>sid</u>, name, dept, age)

sid	id name dept		age
12344	Jones	CS	18
12355	Smith	Physics	23
12366	Gold	CS	21

Enrolled(sid, cid, grade)

sid	cid	grade
12344	INF-10080	65
12355	INF-11199	72
12355	INF-11122	61
12366	INF-10080	80
12344	INF-11199	53

JOIN QUERY - ANOTHER SYNTAX

Get the names and grades of students in INF-11199

```
SELECT S.name, E.grade
  FROM Student AS S, Enrolled AS E
WHERE S.sid = E.sid
  AND E.cid = 'INF-11199'
```

All 3 queries are equivalent

```
SELECT S.name, E.grade
  FROM Student S INNER JOIN Enrolled E
  ON S.sid = E.sid
WHERE E.cid = 'INF-11199'
```

```
Inner join what we've learned so far INNER is optional here
```

```
SELECT S.name, E.grade
FROM Student S NATURAL JOIN Enrolled E
WHERE E.cid = 'INF-11199'
```

NATURAL means equi-join for pairs of attributes with the same name

JOIN VARIANTS

```
SELECT <column list>
FROM 
   [INNER | NATURAL | { LEFT | RIGHT | FULL } OUTER] JOIN
   ON <qualification list>
WHERE ...
```

The different types of **outer** joins determine what we do with rows that don't match the join condition

LEFT OUTER JOIN

Student

sid	name	dept	age
121	Jones	CS	18
122	Smith	Physics	19
123	Gold	CS	21

SELECT S.name,	E.grade
FROM Student	S LEFT OUTER JOIN Enrolled E
ON S.sid =	E.sid

Enrolled

sid	cid	grade
121	INF-10080	65
123	INF-11199	72
121	INF-11122	61
201	INF-11199	53

name	grade
Jones	65
Jones	61
Gold	72
Smith	NULL

Return all matched rows & preserve all unmatched rows from the table on the left of the join clause

Use **NULL**s in fields of non-matching tuples

RIGHT OUTER JOIN

Student

sid	name	dept	age
121	Jones	CS	18
122	Smith	Physics	19
123	Gold	CS	21

SELECT S	S.name,	Ε.	grade				
FROM S	Student	S	RIGHT	OUTER	JOIN	Enrolled	E
ON S	S.sid =	Ε.	sid				

Enrolled

sid	cid	grade
121	INF-10080	65
123	INF-11199	72
121	INF-11122	61
201	INF-11199	53

name	grade
Jones	65
Jones	61
Gold	72
NULL	53

Return all matched rows & preserve all unmatched rows from the table on the right of the join clause

FULL OUTER JOIN

Student

sid	name	dept	age
121	Jones	CS	18
122	Smith	Physics	19
123	Gold	CS	21

SELECT	S.name,	E.grade
FROM	Student	S FULL OUTER JOIN Enrolled E
ON	S.sid =	E.sid

Enrolled

sid	cid	grade
121	INF-10080	65
123	INF-11199	72
121	INF-11122	61
201	INF-11199	53

name	grade
Jones	65
Jones	61
Gold	72
Smith	NULL
NULL	53

Return all matched & unmatched rows from the tables on both sides of the join clause

NESTED QUERIES

Queries containing other queries

They are often difficult to optimise

Inner queries can appear (almost) anywhere in query

Get the names of students enrolled in any course

```
Outer Query

SELECT S.name FROM Student S

WHERE S.sid IN

( SELECT E.sid FROM Enrolled E ) Inner Query
```

NESTED QUERIES

Get the names of students in INF-11199

```
SELECT S.name FROM Student S
WHERE S.sid IN (
SELECT E.sid FROM Enrolled E
WHERE E.cid = 'INF-11199'
)
```

"S.sid in the set of students that take INF-11199"

This is a bit odd, but it is equivalent:

```
SELECT S.name FROM Student S
WHERE EXISTS (
    SELECT E.sid FROM Enrolled E
    WHERE E.cid = 'INF-11199'
    AND S.sid = E.sid )
```

Nested query with correlation on sid

Correlated subquery is recomputed for each Student tuple

More on Set-Comparison Operators

Seen so far: IN, EXISTS

Can also have: NOT IN, NOT EXISTS, op ALL, op ANY

where op is a standard comparison operator (=, <>, !=, >, >=, <, <=)

ALL → Must satisfy expression for all rows in subquery

ANY → Must satisfy expression for at least one row in subquery

IN → Equivalent to '= ANY()'

NOT IN → Equivalent to '!= **ALL(**)'

EXISTS → At least one row is returned

Get the names of students in INF-11199

```
SELECT S.name FROM Student S
WHERE S.sid = ANY (
    SELECT E.sid FROM Enrolled E
    WHERE E.cid = 'INF-11199'
)
```

SUMMARY

This was a crash course on SQL

Many aspects not covered though, only essential

SQL is a declarative language

Somebody must translate SQL to algorithms... but how?

The data structures and algorithms that make SQL possible also power:

NoSQL, data mining, scalable ML analytics,...

A toolbox for scalable computing!

That fun begins next week